INVESTMENT OBJECTIVE

The company's objective is to invest in a range of smaller companies in order to generate income and capital growth over the long-term. The company aims to maintain a diversified portfolio of qualifying investments, primarily those which are traded on AIM and have the potential for significant value appreciation.

INVESTMENT POLICY

The company will focus on managing a diversified portfolio of VCT qualifying companies and also target non-qualifying investments on an opportunistic basis. The primary focus of the qualifying portfolio will be on companies listed on AIM; however, there will also be investments in private companies and those planning to trade on AIM. The company will also have non-qualifying exposure to UK and international equities, fixed income securities and cash. The company will invest some of the proceeds from fundraisings into the Marlborough Special Situations Fund to maintain an appropriate portfolio exposure to small companies pending investment into VCT qualifying companies.

The company's portfolio is managed in order to maintain its VCT status whereby 80% of the funds raised must be invested in qualifying investments within 3 years of the beginning of the accounting period in which the shares were issued. Hargreave Hale will target a higher threshold of approximately 85% in order to provide some element of protection against an inadvertent breach of the VCT rules.

Investors should note that an investment in an AIM VCT carries a high level of risk. Please refer to the Risks section on page 2 of the factsheet for more information. Capital is at risk.

PERFORMANCE

The table below illustrates how the VCT has performed year on year against the FTSE AIM All-Share Index. Please note that past performance is not a reliable indicator of future results. The returns are inclusive of any dividends paid within the period, based on NAVs for the VCTs and the last price paid for the FTSE AIM All Share Total Return Index.

Discrete NAV Performance (%)1

Company	Nov 18 - Nov 19	Nov 17 - Nov 18	Nov 16 - Nov 17	Nov 15 - Nov 16	Nov 14 - Nov 15
Hargreave Hale AIM VCT (Ordinary Shares)	-2.20	1.89	13.84	1.22	2.74
FTSE AIM All Share Total Return	0.66	-8.21	27.10	12.78	2.99

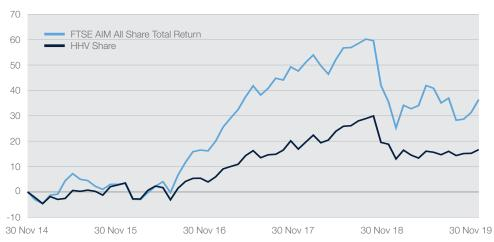
Source: Canaccord Genuity Wealth Limited

Rolling Returns to end November 2019 (%)1

	1 Year	2 Years	3 Years	4 Years	5 Years
Hargreave Hale AIM VCT (Ordinary Shares)	-2.20	-0.22	13.60	14.28	16.66

Source: Canaccord Genuity Wealth Limited

Total Return (Ordinary Shares)*

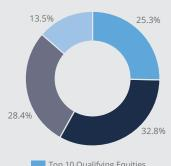


- * Based on a starting NAV of 79.91p, November 2014. Source: Canaccord Genuity Wealth Limited
- ¹ All data as at the end of November 2019 show returns based on performance of the NAV and dividends paid.

SUMMARY

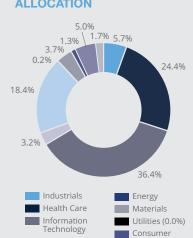
Ticker	HHV	/
Launch Date	September 2004	1
Year End	Septembe	r
Share Price (05.12.	19) 66.00p)
NAV per Share	70.07p)
Last Div. Paid (28.1	1.19) 1.75p)
Next Div. (11.02.20)	2.25p)
Total Divs. Paid	56.90p)
NAV Yield (30.09.19	4.96%	ó
Discount to NAV (0	5.12.19) 5.81%	ó
Number of Shares	203,465,290)
Market Cap	£134.3m	ı
Charges (AMC)	1.70%	ó
Ongoing Expenses	2.28%	,
SEDOL Number	B02WHS0)
ISIN Number	GB00B02WHS05	5

ASSET ALLOCATION





QUALIFYING SECTOR ALLOCATION



Staples

Telecoms

Real Estate

Financials

Consumer Discretionary

INVESTMENT PORTFOLIO

As at 30 November 2019, the NAV per ordinary share of Hargreave Hale AIM VCT was 70.07p. Set out below are the top ten qualifying investments. All data is unaudited.

Top 10 Qualifying Investments	Sector	Book Cost £'000s	(Unaudited) Valuation £'000	% of NAV
Learning Technologies	Information Technology	2,487	6,090	4.3%
Ideagen	Information Technology	1,992	4,621	3.2%
SCA Investments Ltd (Gousto)	Consumer Discretionary	2,484	4,510	3.2%
Creo	Health Care	2,329	4,485	3.1%
Zoo Digital	Information Technology	2,266	3,742	2.6%
Hardide	Materials	3,136	3,071	2.2%
Cohort	Industrials	619	2,689	1.9%
Craneware	Health Care	125	2,362	1.7%
Aquis	Financials	765	2,316	1.6%
Abcam	Health Care	55	2,198	1.5%
Other Qualifying Investments		57,966	46,762	32.8%
Non Qualifying Investments		24,019	28,525	20.0%
Fixed Income		-	-	0.0%
MFM Special Situations		10,966	11,966	8.4%
Cash		19,240	19,240	13.5%
Total		128,449	142,577	100.0%

RISKS

Risks Specific to the VCT. The VCT will invest in small, high risk companies that place an investor's capital at risk. These qualifying companies may have volatile share prices and the investments may be difficult to realise. They may be overly reliant on a few large customers and have less financial resilience. They may also have weak or negative cash flow and less management resource.

Legislative Risk. Changes in legislation may adversely affect the company's status as a VCT and its ability to meet the investment objectives and/or reduce the level of achievable return.

Risks to the Tax Reliefs. There can be no guarantee that the VCT will meet its objectives or that suitable investment opportunities will be identified. A failure to maintain the qualifying status could result in the VCT losing the tax reliefs previously obtained, resulting in adverse tax consequences for investors. Investors who sell their VCT shares before the fifth anniversary of the share issue are likely to have to repay their income tax relief. Therefore, an investment in a VCT should be seen as a long term investment. The tax reliefs will depend on an investor's personal circumstances and may be subject to future changes.

Risks that relate to VCT Shares. VCT shares can be difficult to sell as there can be little demand for VCT shares in the secondary market, furthermore the share price is unlikely to reflect the net asset value per share. The value of shares and the income from them can fall as well as rise. Investors may not get back the full amount invested. The VCT operates a credible share buy-back policy but the Directors reserve the right to amend or suspend the application of the buy-back policy. Dividend distributions are subject to performance and other factors and cannot be guaranteed. The past performance of the VCT and its underlying investments is no indicator of future performance. Investors may not get back the amount they originally invested.

This document should not be considered as a personal recommendation to invest. Potential investors should read the prospectus before investing. If in any doubt about the suitability of this investment seek professional advice. This information does not constitute an offer, invitation or solicitation to deal in the securities of this fund. Issued by Canaccord Genuity Wealth Limited which is authorised and regulated by the FCA.

Hargreave Hale AIM VCT plc, 41 Lothbury, London, EC2R 7AE.

DIVIDEND POLICY

The VCT aims to pay a 5% dividend p.a. (based on year end NAV) through semi-annual distributions, although the ability to pay dividends will be subject to, inter alia, the performance of the investments, the available reserves and cash resources. In those years where performance is particularly strong, the Directors may consider a higher dividend payment. Conversely in poorer years, the Directors may opt to reduce or declare that no dividends will be paid at all.

LIQUIDITY

To improve liquidity in the ordinary shares, the VCT will buy back shares at a 5% discount to the prevailing net asset per share. The 5% discount is non-binding and at the Directors' discretion. The Directors reserve the right to increase the discount to 10% or more or, in extremis, suspend share buy-backs if the policy places the company's cash and liquid resources under undue pressure or leads to instability in the shareholder base.

BACKGROUND

Launched in August 2004, Hargreave Hale AIM VCT plc merged with Hargreave Hale AIM VCT 2 plc on 23 March 2018. Hargreave Hale has been the appointed investment manager of the company's assets since inception.

INVESTMENT TEAM



Oliver Bedford Lead Manager



Lucy Bloomfield Co-Manager



Giles Hargreave Co-Manager

www.hargreaveaimvcts.co.uk +44 (0) 1253 754 755 (calls may be recorded)

+44 (0) 844 5834 761 fax email aimvct@canaccord.com